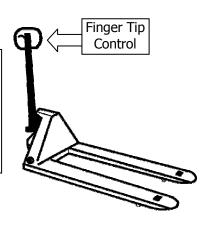


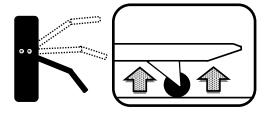
Operating Instructions

Skills: Text Use, Document Use **Profiled:** Store Stock Clerk **Other Applications:** All

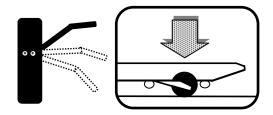
Manual Fork Lift OPERATING INSTRUCTIONS

Always be sure the load is balanced before moving. When not in use, the fork should be fully lowered to the floor.

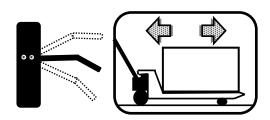




To raise load, push down on Finger Tip Control. Pump handle to raise load up from floor.



To lower load, pull up on Finger Tip Control.



For free movement, put Finger Tip Control in the middle, neutral position.

Manual Fork Lift Safety Procedures

- o Never overload the Manual Fork Lift.
- Balance the load so the cargo does not shift.
- o Use on flat surfaces only.
- Keep hands and feet away from moving parts.
- o When not in use, keep fork fully lowered.